Einzelmaterial 230

S 1

The Ultimate Quiz Challenge – Spielerisch Wortschatz Grammatik und landeskundliche Lerninhalte wiederholen (Klasse 9–11)

Nach einer Idee von Sandra Schartner, Stammham; Illustrationen: Julia Lenz 1907, Stuttgart

M 1 The Ultimate Quiz Challenge – rules sheet



Things to prepare

- · Get into groups of four.
- Each player needs one token and one com. The token is add for the game board and the coin for the answer card
- Everyone takes an answer card and put it is an one im/her.
- Shuffle all the **question cards**. Place them face down it a stack on the game board.
- You will need a **stopwatch**. Ask your teach, sif you can use your smartphones.

How to play

- 1. All pupils place their tokens on the first field of the game board.
- 2. The youngest player is the quizmaster. the first round. He/She takes the first quiz card from the s
- 3. Then, the quizmaster rads of the restion with all possible answers and places the card in the middle of that verybody in the group can see it clearly.
- 4. Now the countdown starts. The players have up to 30 seconds to choose the right answer. C or D by lacing their coin on their answer card. Players should be careful hat nobody sees their answer!
- 5. As soon, the comparing the answer key.
- 6. The levers who we answered correctly move their token to the next field on the e board. We ones who have given an incorrect answer stay where they are.
- In the second round, the next pupil in a clockwise direction becomes the izmaster. The game continues in the same way.

The enue game

e first pupil who reaches the last field wins the game.



your own

You have a lot more quiz questions in mind? Continue the game with your own ideas. You can use your English books or the internet to find more interesting questions. Be creative and have fun!



У

S 2

V

M 2 Game board

"The Ultimate Quiz Challenge"



M 4 Category A: False friends



A 1: Du möchtest deine Hausaufgabe abgeben. Was sagst du?

QUIZ



A 2: Du hast come Ferien am confer See verbrach Was sagst co.?

QUIZ

- **A)** I would like to give up my homework.
- B) I would like to show up my homework.

holidays at the

I spent my holidays at Lake Geneva.

- C) I would like to hand in my homework.
- D) I would like to give out m homework

I spent lidays h Geneva. **D)** I spent my holidays at the seaside of Geneva.

×



A 3: De bei est in emer Werbeagentur. kannst du **nicht** beine/n Chansagen? – False Yriends

A 4: Wie sagst du auf Englisch, dass dein Haustier sehr brav ist? – "My pet is ...

QUIZ

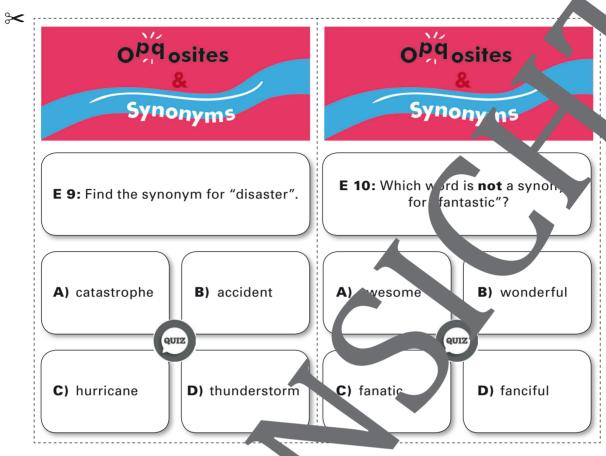
- **A)** .. boss."
- **B)** ... my chef."
- **A)** ... very well-behaved."
- **B)** ... very brave."

QUIZ

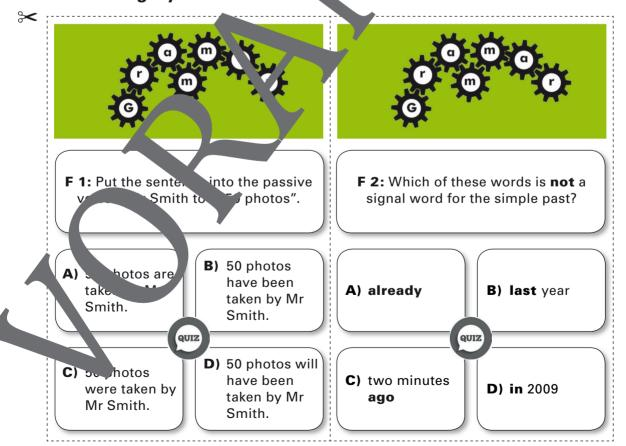
c)y supervisor."

- **D)** ... my superior."
- C) ... very bravely."
- **D)** ... very braw."

X



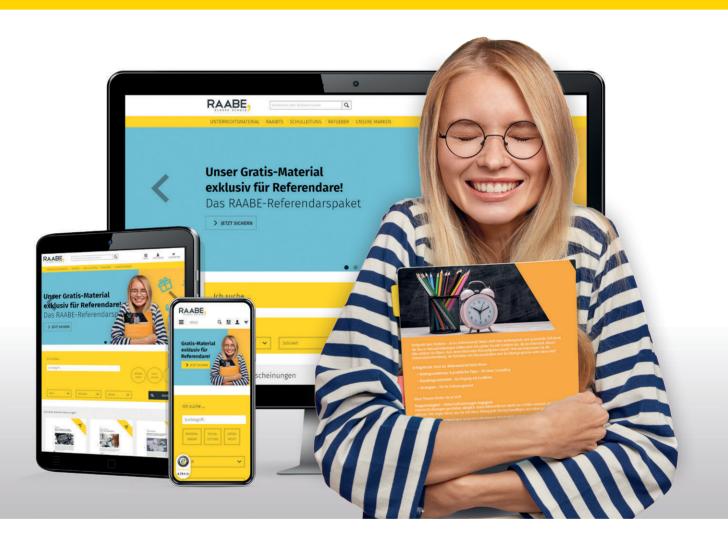
M 9 Category F: Grammar





Sie wollen mehr für Ihr Fach?

Bekommen Sie: Ganz einfach zum Download im RAABE Webshop.



Über 5.000 Unterrichtseinheiten sofort zum Download verfügbar

Webinare und Videos
für Ihre fachliche und
persönliche Weiterbildung

Attraktive Vergünstigungen für Referendar:innen mit bis zu 15% Rabatt

Käuferschutz
mit Trusted Shops

Jetzt entdecken: www.raabe.de

